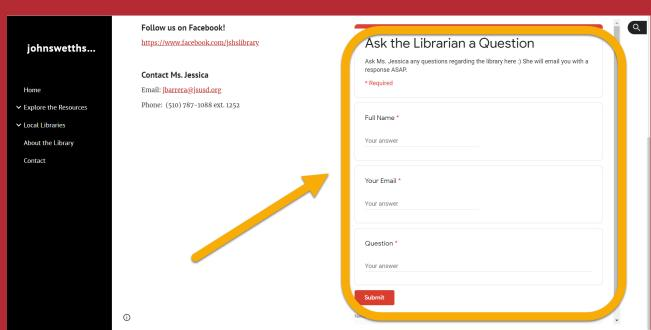
HOW TO FIND YOUR STUDENT PASSWORD USING



for STUDENTS:

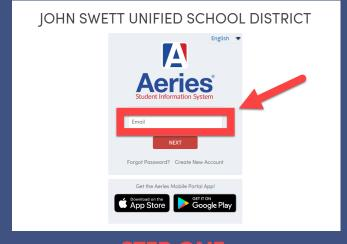
Contact Ms. Jessica via email: jbarrera@jsusd.org

Or visit the "Contact" page <u>here</u> and enter your query under "Ask the Librarian a Question".



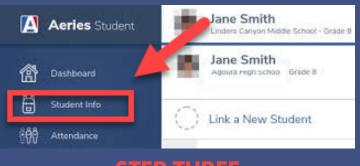
Enter all fields appropriately. For email enter your preferred contact email. If you would rather be contacted by phone leave your phone number in the "Question" field after your query. Please leave a detailed question so I can best understand your need.

for PARENTS:



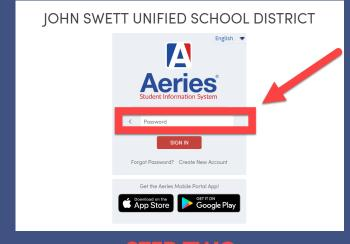
STEP ONE

At the Aeries login page, enter your registered email. Click "Next".



STEP THREE

At the Aeries homepage, on the left-hand side, click "Student Info".



STEP TWO

Enter your password. Click
"Sign in".



STEP FOUR

At the Student Info page, look for "Student Number". Most will be 4-digit numbers, some will be 1-2 digits (Willow students)

- Student info . (willow students)
 STEP FIVE
 If your student is a John Swett student, passwords will be jshsxxxx (xxxx
- representing the student number).

 If your student is a Willow student, their password will be willowxxxx

Willow student number 5, password: willow0005

(again, xxxx representing the student number).Example: John Swett student number 1234, password: jshs1234